





TRAINING TRACKS FOR FABRICATORS



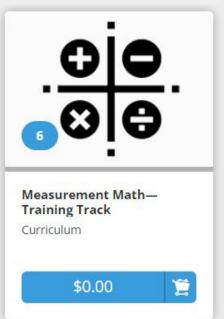
<u>Catalog</u> <u>MyGlassFAB for Fabricators</u> Training Tracks for Fabricators


















ACTIVITY:	
	_


Glass Quality Inspection Process

ACTIVITI. 1	diass Quality inspection Frocess
	e you an opportunity to see the glass quality inspection process.
	opportunity to review some of your company's equipment and processes.
TOOLS:	
For this activity, you will need Pencil or Pen	the tools listed below:
ACTIVITY MATERIALS:	
Collect the following activity m	aterials from your supervisor.
☐ No materials required for t	his activity
NSTRUCTIONS:	
	or for an overview of the glass quality inspection process, and answers to ar notes in the space provided.
INSPECT GLASS BILLET:	
INSPECT GLASS CONDITION	J:
Answer the following question	s regarding your company's glass quality inspection processes.
-	s cutting equipment? If so, how many glass lites are verified for proper si
List the ways in which glass	can be damaged during the fabrication process?
Where in the process are gla	ass lites inspected for defects in your facility?



Training can:

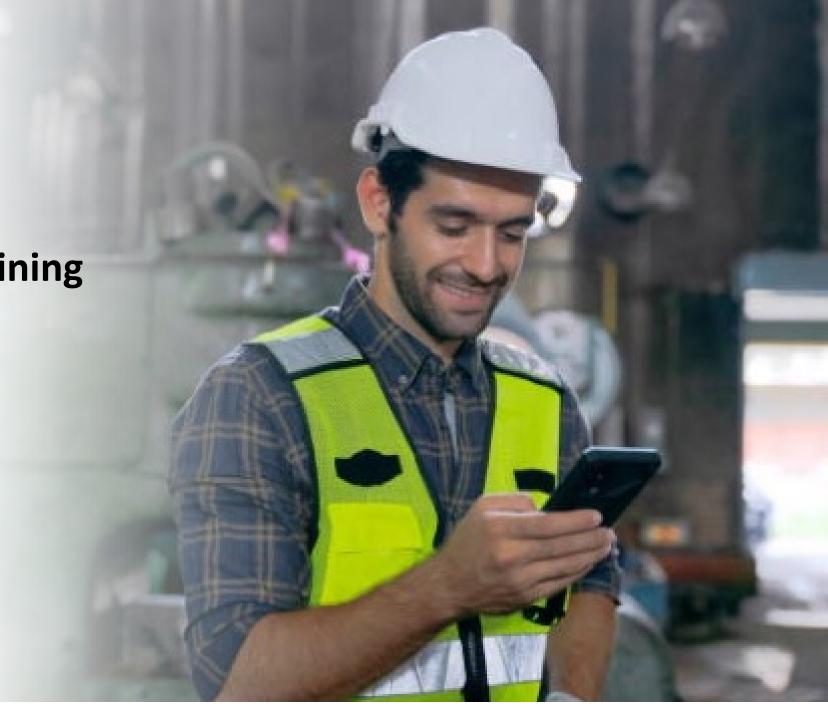
- get new hires up to speed faster
- prevent production errors before they occur
- create a safer work environment






How to Implement Training at Your Company

- Self-paced
- Hybrid
- Classroom



How to Get Started

- Ask employees to create accounts
- Create accounts for employees
- Email
 <u>myglassfab@glass.org</u>
 requesting Group
 Admin Access



Fundamentals for **FREE**

Coming soon in **SPANISH**









Webinar, March 19 at 1 pm ET



jchase@glass.org

myglassfab@glass.org